Contents

Size Exclusion Chromatography	 3	
Product Information	 4	
Ordering Information	 11	
Ion Exchange Chromatography	 13	
Product Information	 14	
Ordering Information	 33	
Hydrophobic Interaction Chromatography	 37	
Product Information	 38	
Ordering Information	 49	
Protein A Chromatography	 53	
Product Information	 54	
Ordering Information	 60	
Affinity Chromatography	 61	
Product Information	 62	ı
Ordering Information	 69	
Mixed-mode Chromatography	 71	
Product Information	 72	
Ordering Information	 79	
Process Development Products	 81	
Product Information	 82	
Ordering Information	 82	
Index	 93	ı
Part Number	 93	
Description	 97	



TOYOPEARL HW-40

TOYOPEARL HW-50

TOYOPEARL HW-55

TOYOPEARL HW-65

TOYOPEARL HW-75

The Role of Size Exclusion Chromatography in Process Purification

Size exclusion chromatography (SEC), also known as gel filtration chromatography, separates molecules in an aqueous mobile phase according to their hydrodynamic radius in solution as they pass through a porous structure. Molecules with a diameter greater than the largest pores within the resin are unable to enter the particle. Because they are excluded from the pores they travel quickly through the column and elute first. Smaller molecules, which are able to access pores within the resin particles, permeate a larger accessible volume within the column and are eluted later, in order of decreasing molar mass.

Because SEC has no adsorption capacity and its separation mechanism dilutes the sample during elution, it is not normally used in the capture or intermediate steps of manufacturing processes. It is most often used as a final polishing step where a target protein is being separated from its aggregates or other significantly different molar mass impurities. Another related application would be the desalting of the purified target protein in lieu of a more traditional diafiltration step.

TOYOPEARL HW SEC Resins

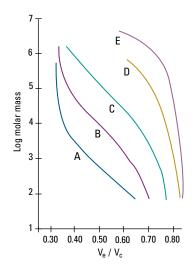
Tosoh Bioscience offers a number of TOYOPEARL HW resins for size exclusion chromatography (H = hydrophilic, W = water-compatible). TOYOPEARL HW size exclusion resins are hydroxylated polymethacrylic polymer beads (Figure 1). Surface hydroxyl groups render these resins very hydrophilic, therefore minimal non-specific adsorption occurs, making the TOYOPEARL HW resins useful for protein separations. The semi-rigid polymeric nature and the narrow particle size distribution of these resins give them better pressure-flow properties than softer materials such as agarose. In addition, good mechanical stability of the TOYOPEARL HW resins produces excellent flow characteristics in large industrial size columns (up to 0.3 MPa).

Figure 1: Resin Chemistry of TOYOPEARL HW resins (Hydroxylated Acrylic)

TOYOPEARL HW resins are chemically stable from pH 2-14. This allows a constant packing volume over a wide range of salt concentrations and cleaning in place (CIP) with acid or base. Also, these resins can be run at elevated temperatures (4 - 60 °C) and are autoclavable at 121 °C.

Commercial TOYOPEARL HW size exclusion resins are available in five pore sizes covering five different fractionation ranges, though there is some overlap among the listed ranges. The choice of TOYOPEARL HW resin depends on the molar mass of the feedstock components. Tables 1 and 2 show this information for proteins, dextrans and PEG (polyethylene glycol) polymers. The TOYOPEARL HW resin molar mass ranges span peptide and protein sizes between 100 to 5 x 10⁷ daltons. Each TOYOPEARL HW resin exhibits a typical calibration curve and exclusion limit for globular proteins (Figure 2).

Figure 2: Calibration curves for globular proteins on TOYOPEARL resins



Resins: A. TOYOPEARL HW-40

B. TOYOPEARL HW-50 C. TOYOPEARL HW-55 D. TOYOPEARL HW-65 E. TOYOPEARL HW-75

Column size: $22 \text{ mm ID} \times 30 \text{ cm}$

Mobile phase: 0.06 mol/L phosphate buffer,

pH 7.0, + 0.06 mol/L KCI

Detection: UV @ 280 nm Temperature: ambient

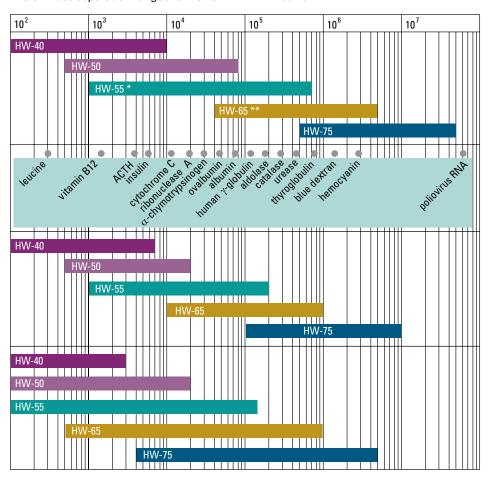
Samples: protein standards Legend: $V_a = elution volume$

V = column volume

Table 1: Properties and molar mass separation ranges of TOYOPEARL HW resins

			Molar mass of sample (Da)			
TOYOPEARL resin	Particle size (µm)	Pore size (nm)	Polyethylene glycols and oxides	Dextrans	Globular proteins	
HW-40S HW-40F HW-40C	20 - 40 30 - 60 50 - 100	5	100 - 3,000	100 - 7,000	100 - 1 ×10 ⁴	
HW-50S HW-50F	20 - 40 30 - 60	12.5	100 - 1.8 ×10 ⁴	500 - 2 ×10 ⁴	500 - 8 ×10 ⁴	
HW-55S HW-55F	20 - 40 30 - 60	50	100 - 1.5 ×10 ⁵	1,000 - 2×10 ⁵	1,000 - 7 ×10 ⁵	
HW-65S HW-65F	20 - 40 30 - 60	100	500 - 1 ×10 ⁶	1 ×10 ⁴ - 1 ×10 ⁶	4 ×10 ⁴ - 5 ×10 ⁶	
HW-75F HW-75S	30 - 60	>100	4,000 - 5×10 ⁶	1 ×10 ⁵ - 1 ×10 ⁷	5×10 ⁵ - 5×10 ⁷	

Table 2: Molar mass separation ranges for TOYOPEARL HW resins



Globular proteins

- * TOYOPEARL HW-55 is base material for some IEC and HIC products
- ** TOYOPEARL HW-65 is base material for most IEC, HIC, and AFC products

Calibration molecules

Dextrans

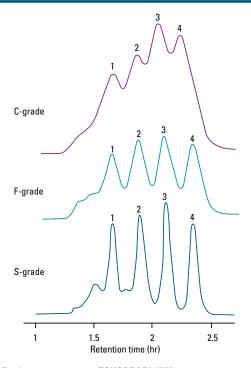
Polyethylene glycols

Resolution increases with decreasing particle size (Figure 3). Resin particle size is proportional to HETP and inversely proportional to the column efficiency and resolution of two peaks. Most TOYOPEARL HW resins are available in three particle size ranges:

- S-grade = 20 40 µm (Superfine)
- F-grade = 30 60 µm (Fine)
- C-grade = 50 100 μm (Coarse)

When the highest resolution is needed, the smaller S and F grade beads are preferred for process SEC. For desalting, where the resin is used in a filtration mode to remove the target from a buffer, the C grade is primarily employed because of its better flow dynamics at lower operating pressures. TOYOPEARL HW-40 is manufactured in an "ECgrade" (extra coarse) with a 100 - 300 µm bead.

Figure 3: Comparison of resolution on different particle sizes of TOYOPEARL HW-55 resin



Resin: TOYOPEARL HW-55

Column size: $26 \text{ mm ID} \times 70 \text{ cm}$

Mobile phase: 33.3 mmol/L phosphate buffer,

pH 7.0, 0.2 mol/L NaCl

Flow rate: 20 cm/hr (1.77 mL/min)
Detection: UV @ 280 nm

Detection: UV@2 Temperature: 25 °C Injection vol.: 1 mL

Samples: 1. thyroglobulin (0.3%)

2. γ-globulin (0.3%)3. β-lactoglobulin (0.3%)4. cytochrome C (0.1%)

General properties of TOYOPEARL HW resins in aqueous eluents are detailed in Table 3. TOYOPEARL HW resins can be used in organic solvents or mixtures of organic solvents and water. Bed volumes may swell or shrink relative to water depending on the solvent as shown in Tables 4 and 5. DMSO can be used for SEC of oligosaccharides and polyethylene glycols. The compatibility of DMF with TOYOPEARL also permits SEC separation of hydrophobic substances such as polystyrenes.

Table 3: Properties of TOYOPEARL HW resins in aqueous eluents

High mechanical stability	All TOYOPEARL resins can be operated at pressures up to 3 bar without deformation.
Minimum change in gel bed volume	Changes in the column bed volume under operational salt conditions are negligible. TOYOPEARL does not shrink or swell even in high concentrations of strong denaturing agents such as urea or guanidine hydrochloride.
Chemical stability	TOYOPEARL is stable from pH 2-13 and can tolerate levels outside of that range (pH 0-14) for short periods of time. Biomolecules which are only soluble at extreme pH values can be readily separated.
Sharp chromatographic peaks	TOYOPEARL's narrow particle size distribution (min. 80% – within declared limits) results in better peak shapes and higher elution target concentrations than other SEC materials.
Temperature stability	TOYOPEARL HW SEC resins are thermally stable and do not degrade or denature even in boiling water. TOYOPEARL resins can be sterilized by autoclaving at 121 °C.
Microorganism resistance	TOYOPEARL is an organosynthetic material and is resistant to degradation by microorganisms.
Suitability for enzyme immobilization	TOYOPEARL resins contain numerous hydroxyl groups on the external and internal bead surfaces. These, in combination with the chemical stability of the polymer, make the resin well suited for the covalent bonding of enzymes or other ligands. Please see the affinity chromatography section for more information.

Table 4: Swelling properties in various solvents

Mobile phase		TOYOPEARL resin					
	HW-40	HW-50	HW-55	HW-65	HW-75		
Water	100	100	100	100	100		
0.2 mol/L KCl	100	100	100	100	100		
MeOH	100	100	100	100	105		
EtOH	100	100	100	100	110		
DMF	110	110	105	105	120		
Acetone	80	80	85	90	110		
Toluene	65	70	70	75	90		

Table 5: Additional swelling data for TOYOPEARL HW-40 resin

TOYOPEARL resin	Mobile phase						
	DMSO	DMSO Ethyl Acetate Benzene CHCI ₃ CHCI Me0H (*)					
HW-40	140	80	70	105	120		

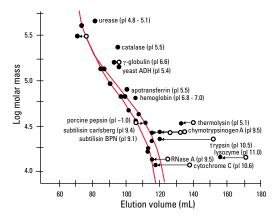
Mobile phase components, such as salts, can affect SEC separations. The presence or absence of sodium chloride influences the elution volume of proteins. This is demonstrated in Figure 4, in which a mixture of various proteins was separated on a column packed with TOYOPEARL HW-55F resin. Salt concentrations can change the hydrodynamic radius of proteins and either increase or decrease their molar mass as a function of salt strength.

TOYOPEARL HW resins are commonly used in size exclusion chromatography and desalting applications though they can be used for other important functions, such as:

- Removal of surfactants such as Triton[®] X-100 from biological solutions by an adsorption mechanism
- Use in hydrophobic interaction chromatography (HIC) for the separation of very hydrophobic molecules
- Use in HIC separations as a guard column for hydrophobic impurities
- Possible use as a stationary phase for either normal or reversed phase separations depending on solvent system selected

All of the physical and chemical properties discussed for the TOYOPEARL HW SEC resins make them an excellent choice for use as the base beads for the ion exchange, hydrophobic interaction, mixed-mode, and affinity chromatographic resins discussed in the later sections of this catalog.

Figure 4: Comparison of the elution volumes of proteins in presence and absence of NaCl



Resin: **TOYOPEARL HW-55F**Column size: 22 mm ID × 50 cm

Mobile phase: 25 mmol/L Tris-HCl with (•)

or without (•) 0.5 mol/L NaCl, pH 7.5

Flow rate: 16 cm/hr (1.0 mL/min)

Detection: UV @ 280 nm, 420 nm for heme

proteins, 200 nm for proteins without aromatic amino acids

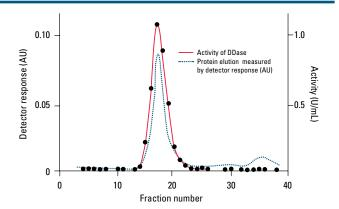
Temperature: 5-10 °C



Polishing Step for Enzyme Purification

TOYOPEARL HW SEC resins are an excellent choice when looking for a polishing step for enzyme purification. Dextrin dextranase, a 300 kDa enzyme, was purified from *Acetobacter capsulatus* using a two-step process consisting of TOYOPEARL Phenyl-650M and TOYOPEARL HW-65S. The elution profile of Dextrin dextranase is shown in (Figure 5). Due to the hydrophobic nature of the enzyme, it aggregates in 100% aqueous mobile phases, thus it was necessary to add 40% ethylene glycol to the mobile phase.

Figure 5: Elution profile of protein and activity on TOYOPEARL HW-65S



Resin: TOYOPEARL HW-65S Column size: $16 \text{ mm ID} \times 80 \text{ cm}$

Mobile phase: 20.01 mol/L acetate buffer with 40% ethylene glycol, pH 4.8

Detection: UV @ 280 nm Temperature: ambient

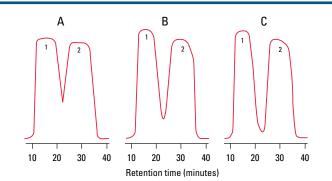
Sample: concentrated active fractions from TOYOPEARL Phenyl-650 column

Desalting Step for Proteins

Though SEC is typically used as the polishing step in a purification process, it can also be used as an ideal desalting step for proteins that may be sensitive to membrane concentration and diafiltration steps.

TOYOPEARL HW-40F allows for high total protein and activity recovery, allowing the operator to use it as a desalting resin. Figure 6 demonstrates the effect of the ionic strength of a volatile salt on the desalting of bovine serum albumin (BSA) from sodium acetate. It is important to note that the loading volumes for a desalting application are much higher than for regular SEC purifications. As much as 25% of the bed volume can be loaded for desalting steps, compared with 1% to 5% of the bed volume for normal SEC purifications.

Figure 6: Desalting of bovine serum albumin



Resin: TOYOPEARL HW-40F Column size: 7.5 mm ID×30 cm

Column size: 7.5 mm ID \times 30 cm Mobile phase: A. distilled water

B. 10 mmol/L ammonium formate C. 50 mmol/L ammonium formate

Flow rate: 48 cm/hr (0.4 mL/min)Detection: UV @ 220 nm

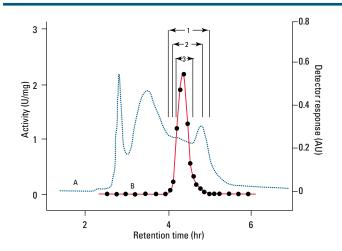
Temperature: 25 °C Samples: 2.5 mL of:

bovine serum albumin (0.1%)
 sodium acetate (10%)

Recovery of Activity

Recovery of activity is a very important consideration when purifying an enzyme. As shown in Figure 7, crude β -galactosidase has been purified using TOYOPEARL HW-55F with excellent recovery yields (Table 6).

Figure 7: Purification of crude β-galactosidase on TOYOPEARL HW-55F



Resin: TOYOPEARL HW-55F Column size: $25 \text{ mm ID} \times 55 \text{ cm} \times 2$ Mobile phase: 0.2 mol/L phosphate, pH 6.7 Flow rate: 12 cm/hr (1.0 mL/min) Detection: A. UV @ 280 nm

B. enzymatic activity

Temperature: 22 °C

 $Sample: \hspace{1.5cm} 3 \hspace{.1cm} mL \hspace{.1cm} containing \hspace{.1cm} 45 \hspace{.1cm} mg \hspace{.1cm} of \hspace{.1cm} crude \hspace{.1cm} \beta \text{-galactosidase}$

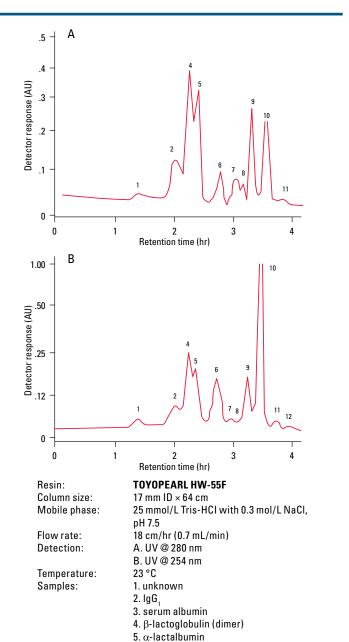
Table 6: Purification of crude β-galactosidase on TOYOPEARL HW-55F

Fraction	Yield (%)	Specific activity (units/mg)	Degree of purification
Original sample		0.95	
1	94	2.8	2.9×
2	93	3.7	3.9 ×
3	83	6.4	6.7 ×

Antibody Separation

Antibodies have been separated from bovine colostral whey and human serum using TOYOPEARL HW-55F resin. Figure 8 shows the separation of colostral whey on TOYOPEARL HW-55F after centrifugation. Peak #2 is $\lg G_1$, and the chromatogram shows both the 254 and 280 nm absorbance profiles.

Figure 8: Elution profiles of colostral whey



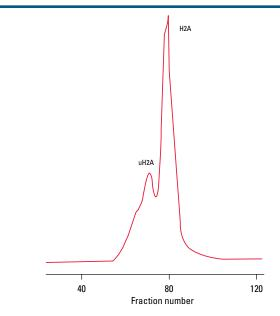
6 - 12. unknown



Isolation Based on Polypeptide Difference

TOYOPEARL HW-50S can help to isolate the ubiquitinhistone conjugate uH2A from the unicellular protozoan Tetrahymena pyriformis. Figure 9 shows the separation of uH2A from the histone, H2A. The sole difference between these two components is a small polypeptide, ubiquitin (approximately 8,500 Da).

Figure 9: Isolation of a complex protein conjugate on TOYOPEARL HW-50S



Resin: **TOYOPEARL HW-50S** 22 mm ID \times 83 cm Column size: Mobile phase: 10 mmol/L HCI Flow rate: 1.6 cm/hr (0.1 mL/min)

Detection: UV @ 230 nm

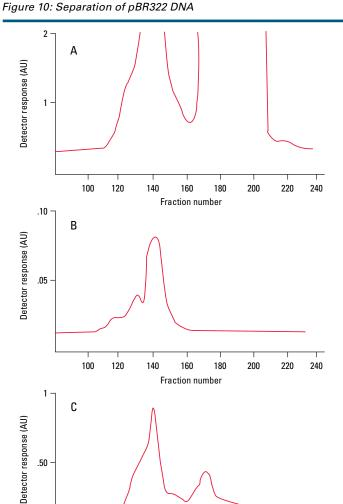
Sample: fraction of crude Tetrahymena H2A

containing the ubiquitin-histone

conjugate uH2A

Amylose Isolation

TOYOPEARL HW-75F resins, with pores larger than 100 nm, has been used in place of ultra-centrifugation steps for purification of plasmid DNA. Ultra-centrifugation is a timeconsuming process and requires expensive chemicals, such as cesium chloride. TOYOPEARL HW-75F resin provides superior separation performance for plasmid DNA, and also provides high yields. Figure 10 shows the separation of crude pBR322 DNA from contaminating RNA species using TOYOPEARL HW-75F.



100 120 140 160 180 200 220 Fraction number **TOYOPEARL HW-75F** Resin:

Column size: 16 mm ID × 130 cm Mobile phase: 10 mmol/L Tris-HCI, 1 mmol/L EDTA, 0.2 mol/L NaCl, pH 8

Flow rate: 7 cm/hr (0.23 mL/min) Detection: UV @ 260 nm

Temperature: ambient

A. crude plasmid DNA extract Samples:

B. DNA from A

C. DNA from hydroxyapatite chromatography

240

A selection of screening tools are available for TOYOPEARL HW resins. See the Process Development Products section of this Product Guide for details.

Ordering Information

TOYOPEARL SEC resins:

Conditions: Exclusion limits are +/- 30% and are determined using PEG, PEO, or dextran standards, as appropriate.

Part #	Product description	Container size (mL)	Bead diameter (µm)	Exclusion limit (Da)	
19809	TOYOPEARL HW-40S	150	20-40	3 × 10 ³	
07451	TOYOPEARL HW-40S	250	20-40	3 × 10 ³	
07447	TOYOPEARL HW-40S	500	20-40	3 × 10 ³	
14681	TOYOPEARL HW-40S	1,000	20-40	3 × 10 ³	
07967	TOYOPEARL HW-40S	5,000	20-40	3 × 10 ³	
19808	TOYOPEARL HW-40F	150	30-60	3 × 10 ³	
07448	TOYOPEARL HW-40F	500	30-60	3 × 10 ³	
14682	TOYOPEARL HW-40F	1,000	30-60	3 × 10 ³	
07968	TOYOPEARL HW-40F	5,000	30-60	3 × 10 ³	
19807	TOYOPEARL HW-40C	150	50-100	3 × 10 ³	
07449	TOYOPEARL HW-40C	500	50-100	3 × 10 ³	
14683	TOYOPEARL HW-40C	1,000	50-100	3 × 10 ³	
07969	TOYOPEARL HW-40C	5,000	50-100	3 × 10 ³	
21484	TOYOPEARL HW-40C	50,000	50-100	3 × 10 ³	
07450	TOYOPEARL HW-40EC	500	100-300	1.8 × 10 ⁴	
07970	TOYOPEARL HW-40EC	5,000	100-300	1.8 × 10 ⁴	
19811	TOYOPEARL HW-50S	150	20-40	1.8 × 10 ⁴	
07455	TOYOPEARL HW-50S	250	20-40	1.8 × 10 ⁴	
07452	TOYOPEARL HW-50S	500	20-40	1.8 × 10 ⁴	
14684	TOYOPEARL HW-50S	1,000	20-40	1.8 × 10 ⁴	
08059	TOYOPEARL HW-50S	5,000	20-40	1.8 × 10 ⁴	
19810	TOYOPEARL HW-50F	150	30-60	1.8 × 10 ⁴	
07453	TOYOPEARL HW-50F	500	30-60	1.8 × 10 ⁴	
14685	TOYOPEARL HW-50F	1,000	30-60	1.8 × 10 ⁴	
08060	TOYOPEARL HW-50F	5,000	30-60	1.8 × 10 ⁴	
18368	TOYOPEARL HW-50F	50,000	30-60	1.8 × 10 ⁴	
19813	TOYOPEARL HW-55S	150	20-40	1.5 × 10⁵	
07459	TOYOPEARL HW-55S	250	20-40	1.5 × 10⁵	
07456	TOYOPEARL HW-55S	500	20-40	1.5 × 10 ⁵	
14686	TOYOPEARL HW-55S	1,000	20-40	1.5 × 10⁵	
08062	TOYOPEARL HW-55S	5,000	20-40	1.5 × 10 ⁵	
19812	TOYOPEARL HW-55F	150	30-60	1.5 × 10⁵	

Part #	Product description	Container size (mL)	Bead diameter (µm)	Exclusion limit (Da)	
07457	TOYOPEARL HW-55F	500	30-60	1.5 × 10⁵	
14687	TOYOPEARL HW-55F	1,000	30-60	1.5 × 10⁵	
08063	TOYOPEARL HW-55F	5,000	30-60	1.5 × 10⁵	
21918	TOYOPEARL HW-55F	50,000	30-60	1.5 × 10 ⁵	
19815	TOYOPEARL HW-65S	150	20-40	1 × 10 ⁶	
07467	TOYOPEARL HW-65S	250	20-40	1 × 10 ⁶	
07464	TOYOPEARL HW-65S	500	20-40	1 × 10 ⁶	
14688	TOYOPEARL HW-65S	1,000	20-40	1 × 10 ⁶	
08068	TOYOPEARL HW-65S	5,000	20-40	1 × 10 ⁶	
18377	TOYOPEARL HW-65S	50,000	20-40	1 × 10 ⁶	
19814	TOYOPEARL HW-65F	150	30-60	1 × 10 ⁶	
07465	TOYOPEARL HW-65F	500	30-60	1 × 10 ⁶	
14689	TOYOPEARL HW-65F	1,000	30-60	1 × 10 ⁶	
08069	TOYOPEARL HW-65F	5,000	30-60	1 × 10 ⁶	
21852	TOYOPEARL HW-65F	50,000	30-60	1 × 10 ⁶	
21481	TOYOPEARL HW-65C	150	50-100	1 × 10 ⁶	
07466	TOYOPEARL HW-65C	500	50-100	1 × 10 ⁶	
14690	TOYOPEARL HW-65C	1,000	50-100	1 × 10 ⁶	
08070	TOYOPEARL HW-65C	5,000	50-100	1 × 10 ⁶	
21482	TOYOPEARL HW-65C	50,000	50-100	1 × 10 ⁶	
07471	TOYOPEARL HW-75S	250	20-40	8.25 × 10 ⁶	
07468	TOYOPEARL HW-75S	500	20-40	8.25 × 10 ⁶	
08071	TOYOPEARL HW-75S	5,000	20-40	8.25 × 10 ⁶	
10010	TOYODE ADL LINA 755	450	20.00	0.05 406	
19816	TOYOPEARL HW-75F	150	30-60	8.25 × 10 ⁶	
07469	TOYOPEARL HW-75F	500	30-60	8.25 × 10 ⁶	
14691	TOYOPEARL HW-75F	1,000	30-60	8.25 × 10 ⁶	
08072	TOYOPEARL HW-75F	5,000	30-60	8.25 × 10 ⁶	